Pit Stop Pilot Program Expansion

Controller's Office Geospatial Analysis of Accessibility to Public Toilets



Objectives

- Provide a geospatial representation of where public toilets are currently located and areas where toilets can be added to provide more access in higher demand areas
- Provide recommendations for further Pit Stop Pilot Program analysis and expansion
- Provide cost comparison for public toilet resources and staffing



Pit Stop Pilot Program Pilot

- Began in July 2014 with a six-month pilot project that provided 3 portable toilets in the Tenderloin
 - Hours: Tuesday through Friday from 2:00-9:00 PM
 - Staff attendants provided by Clean City Coalition
- Program expanded to include a 2 more portable locations and 4 semi-permanent JCDecaux locations
 - Staffed by Clean City Coalition and HSA JOBsNOW
- Total of 9 locations



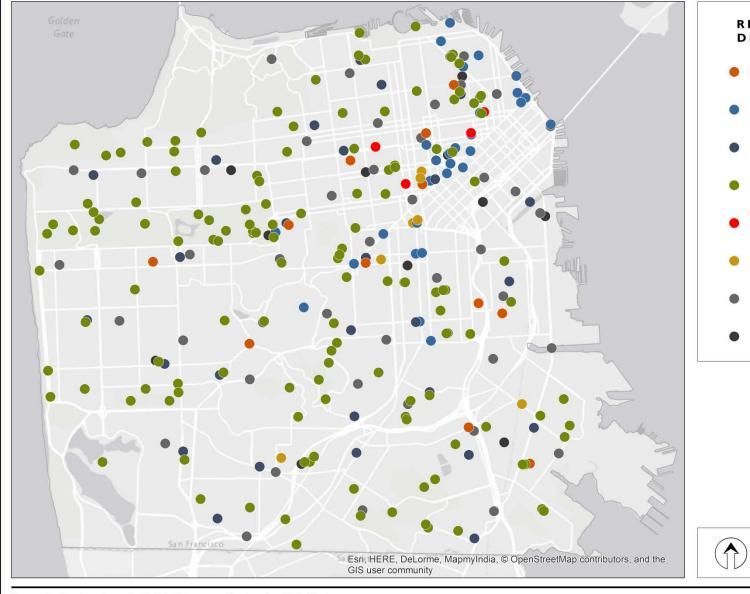
Types of Current Public Toilets

- Permanent
 - Recreation Centers
 - Parks
 - Libraries
 - Health Centers/Hospitals
 - Parking Garages
 - Police and Fire Stations
- Portable
 - Pit Stop Pilot Program
 - 5 locations
 - 4 future locations TBD
- Semi-permanent
 - JCDecaux
 - 25 locations
 - Public Works contract set to expire in January 2017



Geospatial Analysis






RESPONSIBLE DEPARTMENT

- **DPH (13)**
- **DPW (30)**
- LIB (28)
- REC (138)
- SFMTA (4)
- OTHER CCSF (7)
- SFFD (43)
- SFPD (11)





Sources: San Francisco Recreation & Parks Department, San Francisco Public Works

October 2015

FIGURE IA

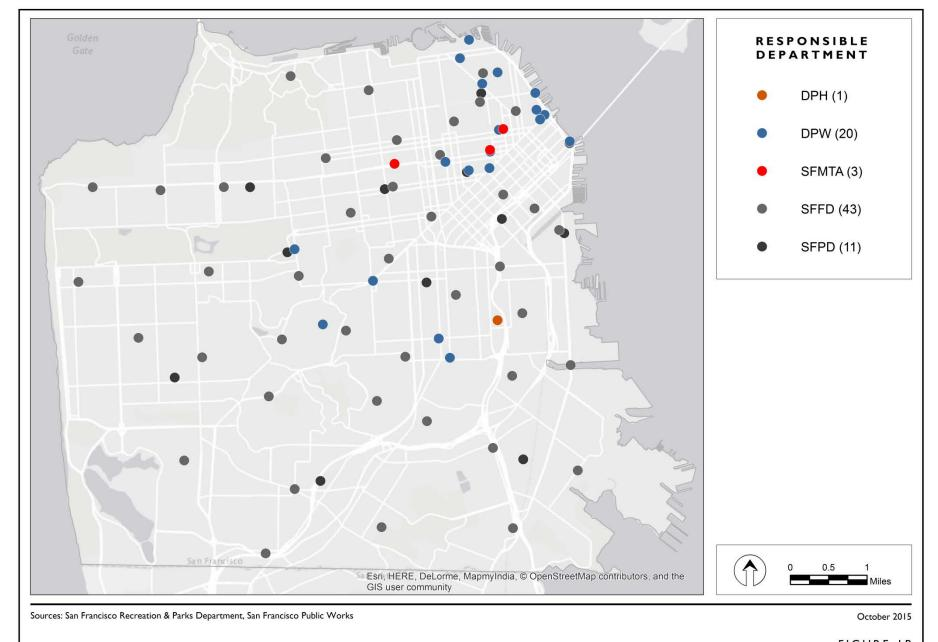
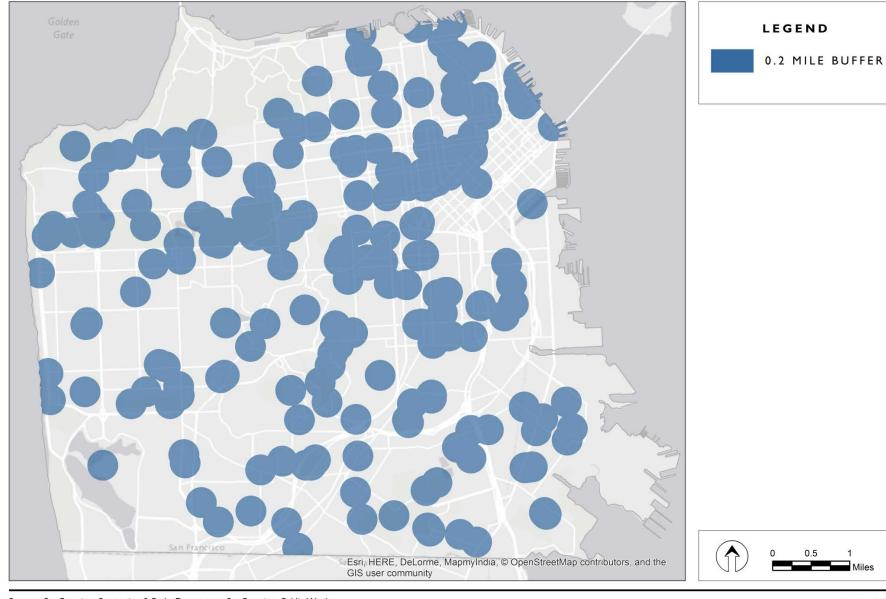


FIGURE IB

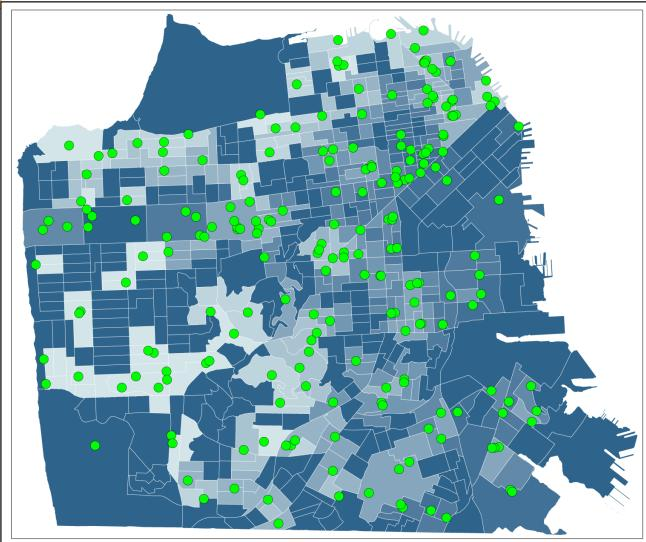


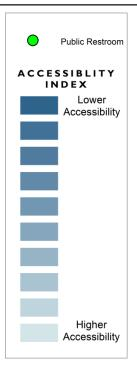
Sources: San Francisco Recreation & Parks Department, San Francisco Public Works

October 2015

FIGURE 2







ACCESSIBILITY OF PUBLIC RESTROOMS TO THE HOMELESS POPULATION



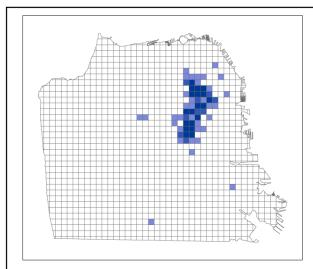
October 2015

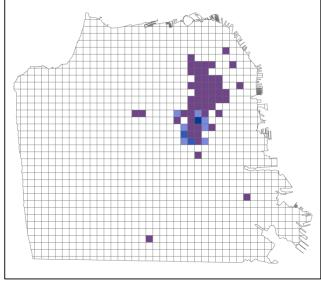


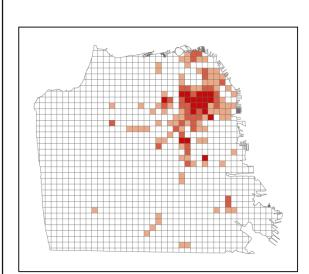
POTENTIAL PRIORITY AREAS FOR IMPROVING ACCESS TO PUBLIC RESTROOMS



October 2015





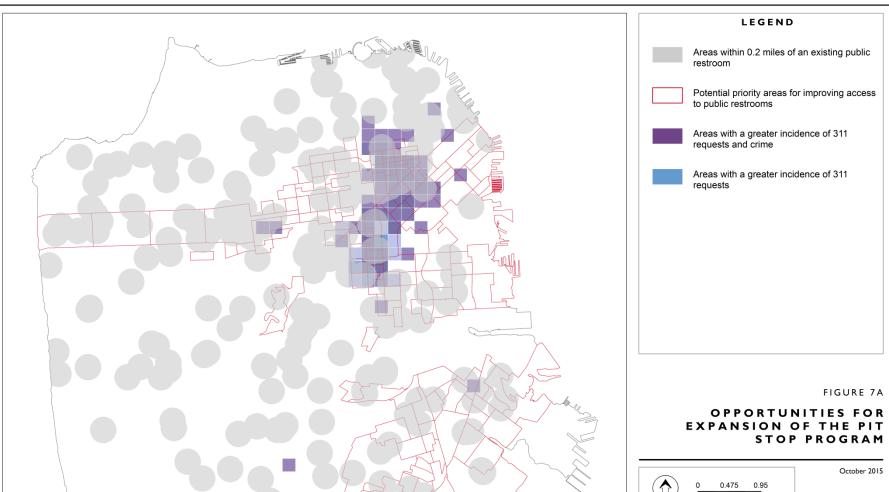




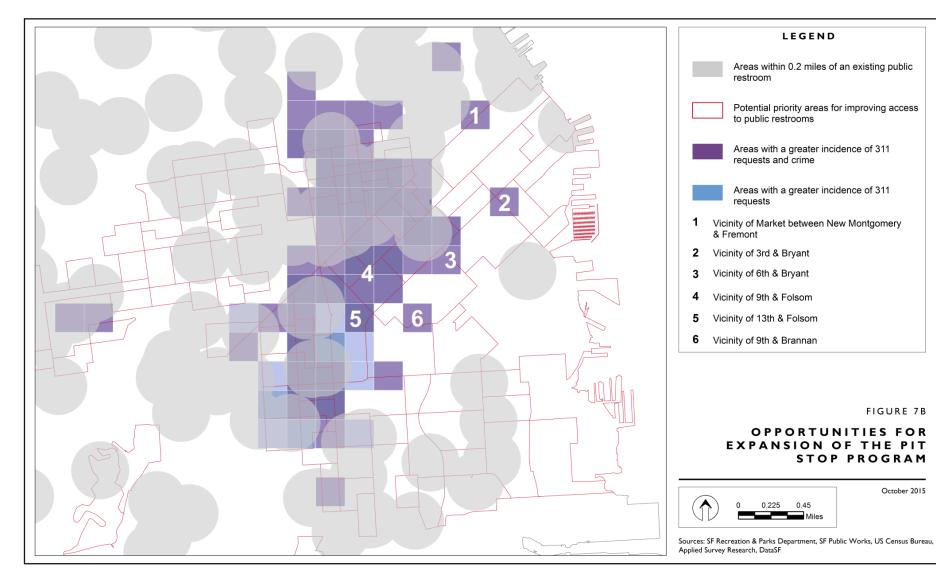
HOTSPOTS: CRIME AND 311 REQUESTS FOR STREET CLEANING DUE TO HUMAN WASTE OR URINE



October 2015







Office of the Controller

Findings and Recommendations





Findings

- There are many daytime restrooms available throughout the City
 - There are a few locations that have a higher demand
 - Limited number of locations with a need for additional toilets
- Significantly less availability citywide between 9:00 PM and 9:00 AM
 - Pit Stop locations and libraries close by 9:00 PM
 - Recreation and Park facilities are generally open from dawn until dusk





Recommendations

- Continue a data-driven approach to
 - develop new Pit Stop Pilot locations, and
 - staff more locations
- Evaluate opportunities to expand public restroom hours and staffing
- Evaluate staffing pilots and restroom use



Other Public Toilet Resources

Toilet Option	Benefits	Per Unit Cost
Porta-Potty Rentals	Short-term or long-term; moveable	\$200 per month*
Portable Personal Toilet	Available anytime, day or night	\$80 plus \$3 per bag
AirPnP/Toilet Finder Apps	Clean comfortable bathroom anywhere available	Varies from \$0-\$5 per use
PPlanter	Available anytime; safe but transparent	\$150,000 plus maintenance
Portland Loo	Sturdy, designed for urban areas	\$140k-\$250k per unit plus \$12k maintenance**



*Cost does not include calls for service

**Costs may be higher depending on needed sewer connection



PPlanter Overview

- PPlanter is self contained, so it does not need water, power or sewer connections
- Provides transparency, dignity, accessibility and public safety
- Reuse of greywater and nutrient recovery
- Plants help treat the water and present a green aesthetic to bathroom facilities
- Available 24/7
- Not for all human waste
 - May be a solution for areas where urine is an issue







Portland Loo

- Designed to be durable in an urban setting
- Environmentally friendly
 - Solar and AC-powered
 - LED lighting
 - 1.28 gallons/flush
- Requires sewer connection
- In 2012, Portland paid an estimated \$140,000 for the first loo
 - Subsequent units: \$60,000 each
 - Annual maintenance fee: \$12,000 per unit





Associated Benefits of Public Toilets

- Environmental
 - Recycled Water
 - Clean streets
 - Supports Public Works Department pee resistant paint expansion efforts
- Cost reduced for street clean up and steam clean requests etc.
- Clean and safe accessible facilities



Benefits of Staffed Toilets

 Human dignity: Providing people who need the bathroom a clean and safe place to relieve themselves

- Clean and safe public facilities
- Jobs program providing workforce development opportunities for low-income individuals
 - \$16-\$20/hour





Staffing

- As of October 2015 the Pit Stop Pilot Program includes 9 staffed toilet locations
- Portable toilets are staffed 8 hours/day 4 days/week
- JCDecaux are staffed 12 hours/day 7 days/week
 - Unstaffed locations are open 24/7



of the Controller

Staffing Continued

- Public Works prioritized Pit Stop Pilot locations based on the following:
 - Proximity to soup kitchens
 - Walking survey of feces
 - Public Works street cleaner feedback
 - 311 human waste requests
- Public Works proposed 1-year pilot for staffing at a cost of \$87,360 per location
 - Church/Market JCDecaux
- Public Works is in the process of identifying other priority locations for staffing





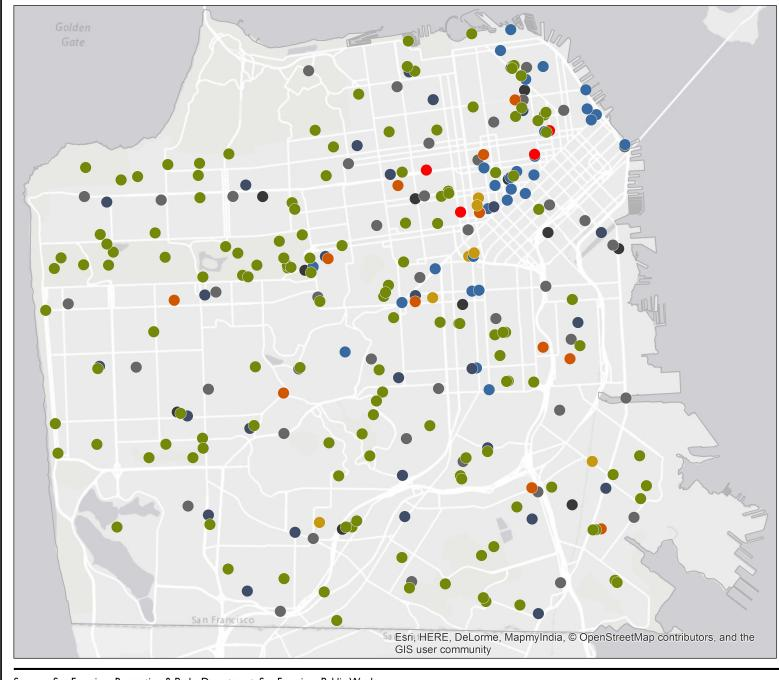
Pit Stop Pilot Program Budget

- \$101,600 per portable location
- \$87,360 per staffing attendant
- \$60,000 add-back from Supervisor Breed will be used to staff the JCDecaux restroom at Stanyan and Waller



Toilet Summary Cost Comparison

	JCDecaux	Portable	Porta-Potty	PPlanter (full system)	Portland Loo
Day/Night	24 hours w/out attendant	Day (current)	24 hours	24 hours	24 hours
Estimated Annual Cost (per unit)	\$0	\$101,600	\$2,400	\$150,000	\$212,000
Staffing Costs (14 hours)	\$101,920	\$101,920	\$101,920	\$101,920	\$101,920
Total Cost	\$101,920	\$203,520	\$104,320	\$251,920	\$313,920



RESPONSIBLE DEPARTMENT

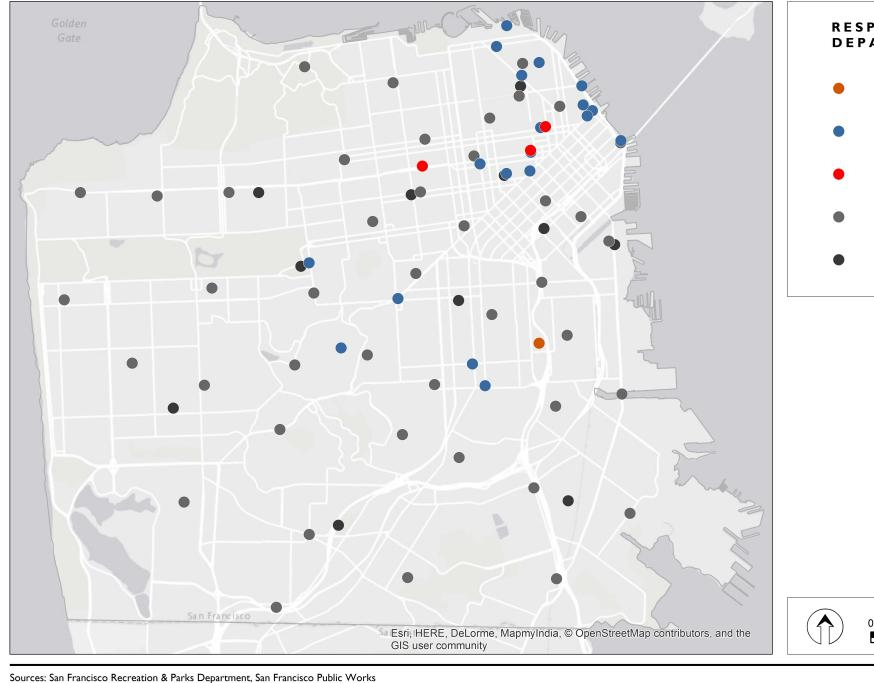
- DPH (13)
- DPW (30)
- LIB (28)
- REC (138)
- SFMTA (4)
- OTHER CCSF (7)
- SFFD (43)
- SFPD (11)



Sources: San Francisco Recreation & Parks Department, San Francisco Public Works

October 2015

FIGURE IA



RESPONSIBLE **DEPARTMENT**

DPH (1)

DPW (20)

SFMTA (3)

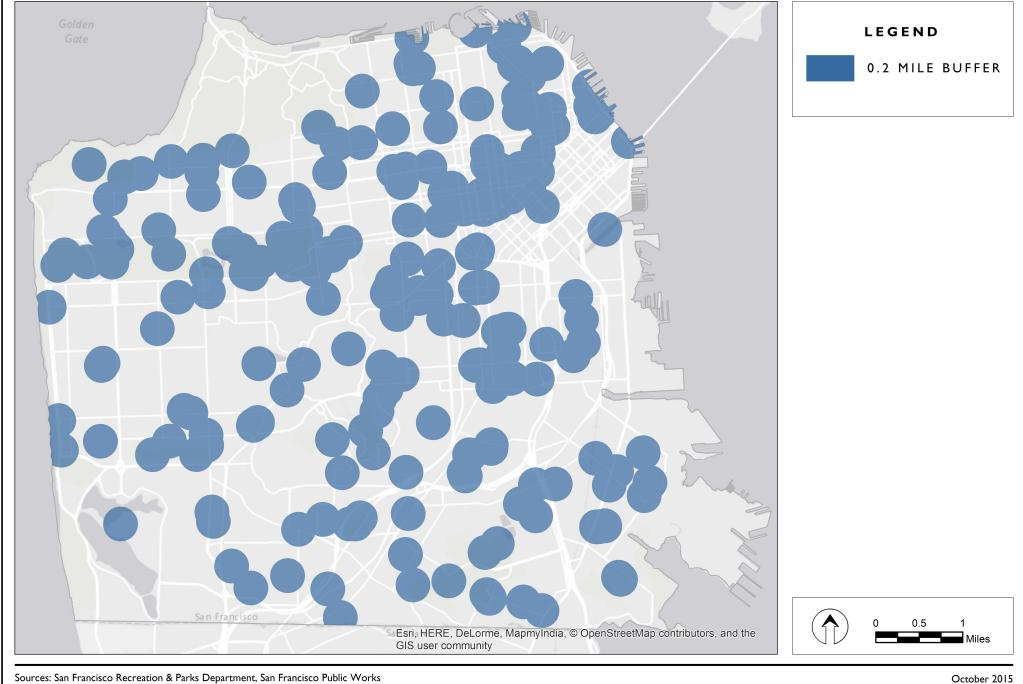
SFFD (43)

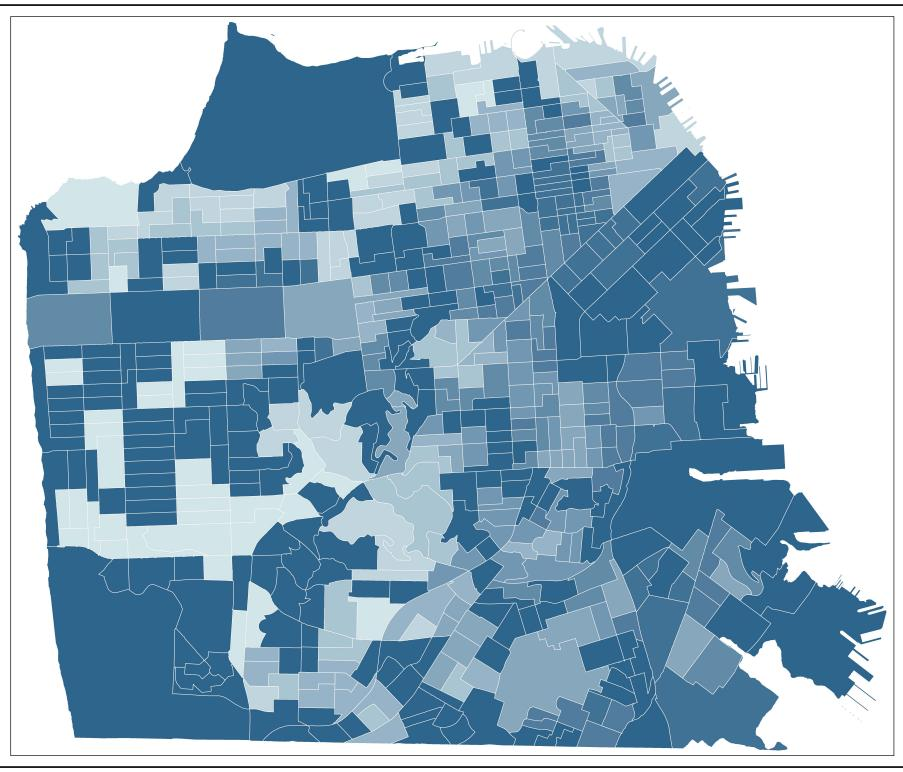
SFPD (11)



October 2015

FIGURE IB



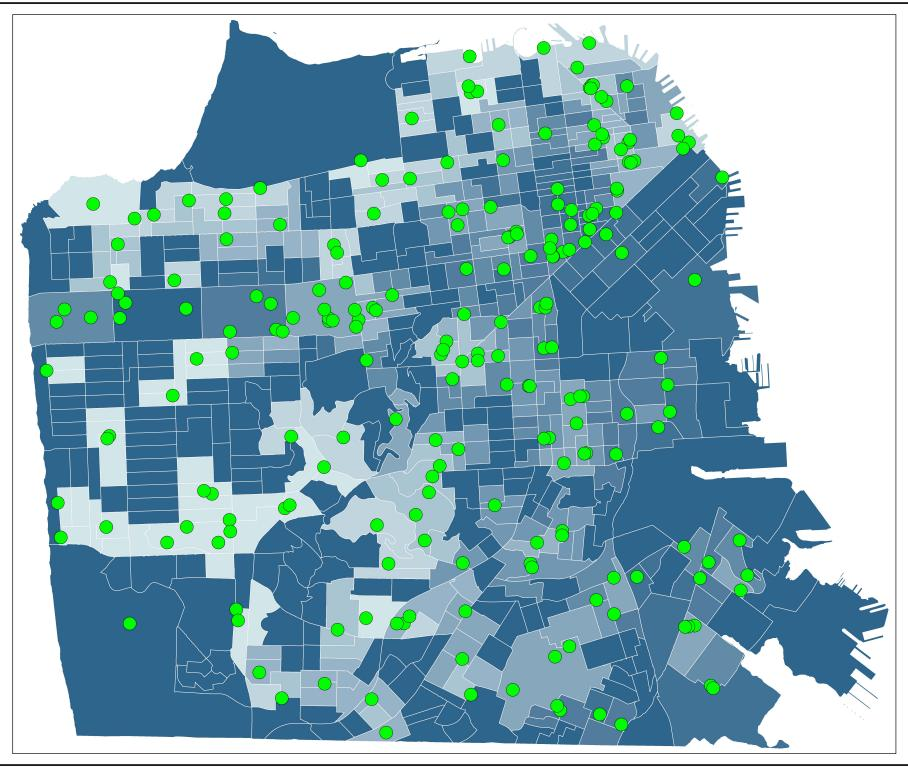





ACCESSIBILITY OF PUBLIC RESTROOMS TO THE HOMELESS POPULATION



October 2015





ACCESSIBILITY OF PUBLIC RESTROOMS TO THE HOMELESS POPULATION



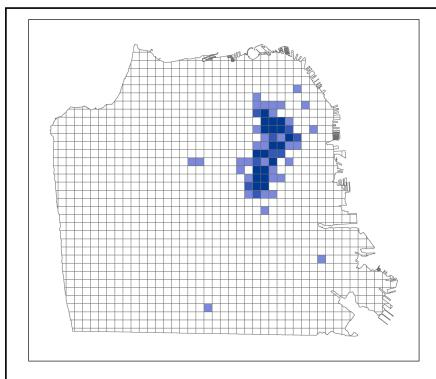
October 2015

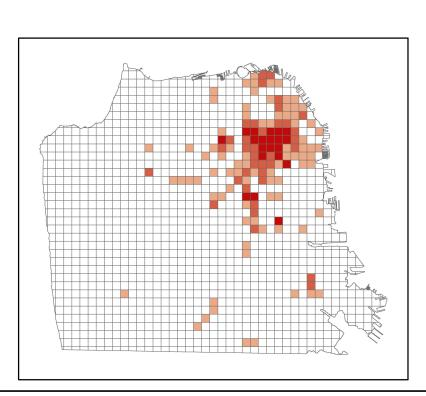


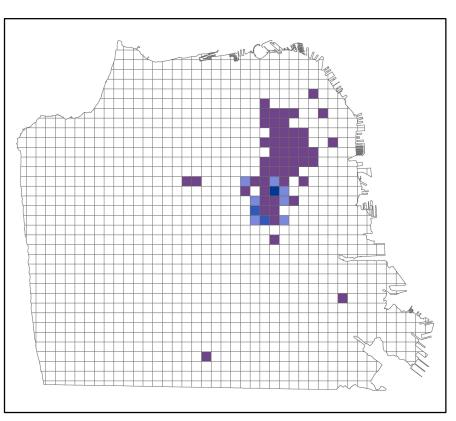
POTENTIAL PRIORITY AREAS FOR IMPROVING ACCESS TO PUBLIC RESTROOMS




October 2015







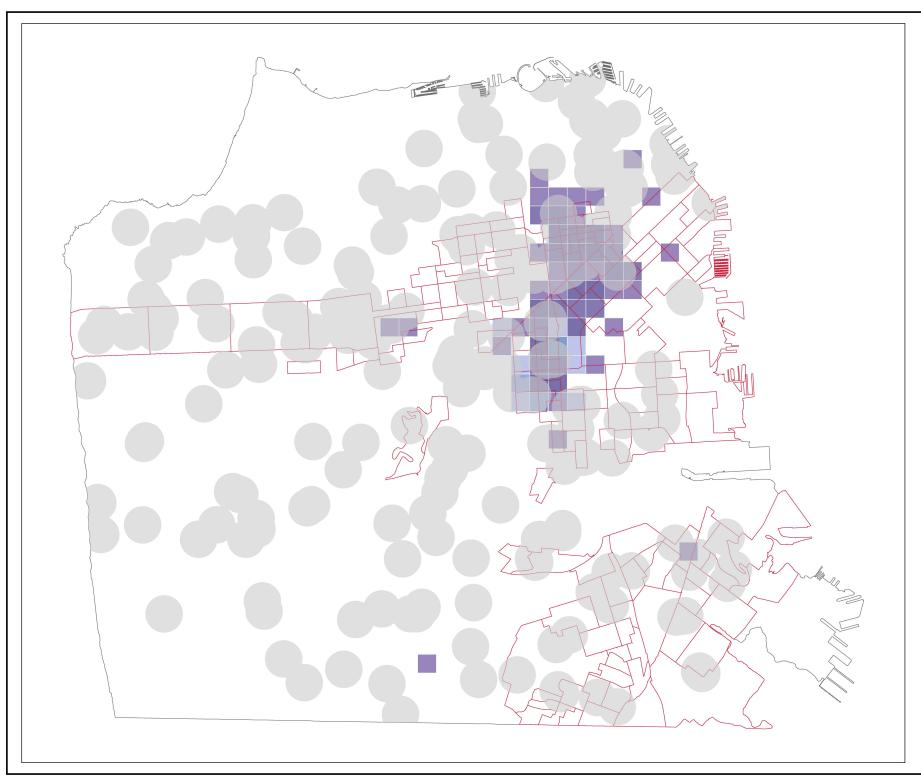


HOTSPOTS: CRIME AND 311 REQUESTS FOR STREET CLEANING DUE TO HUMAN WASTE OR URINE





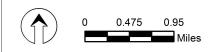
October 2015



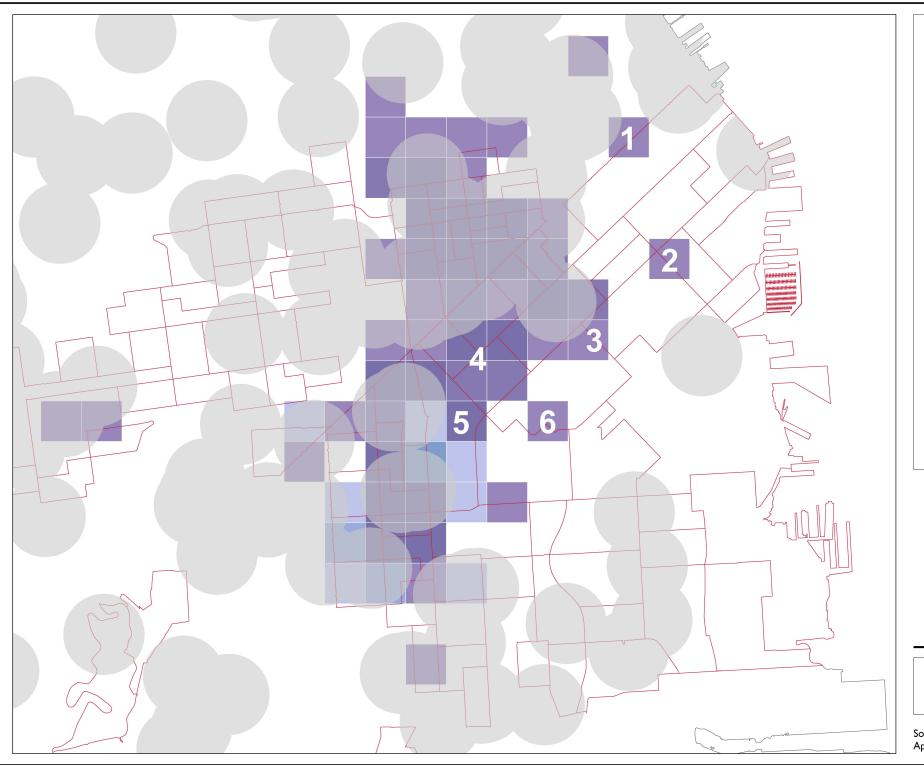
LEGEND Areas within 0.2 miles of an existing public restroom Potential priority areas for improving access to public restrooms Areas with a greater incidence of 311 requests and crime Areas with a greater incidence of 311 requests

FIGURE 7A

OPPORTUNITIES FOR EXPANSION OF THE PIT STOP PROGRAM



October 2015



LEGEND

Areas within 0.2 miles of an existing public restroom

Potential priority areas for improving access to public restrooms

Areas with a greater incidence of 311 requests and crime

Areas with a greater incidence of 311 requests

1 Vicinity of Market between New Montgomery & Fremont

2 Vicinity of 3rd & Bryant

3 Vicinity of 6th & Bryant

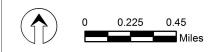
4 Vicinity of 9th & Folsom

5 Vicinity of 13th & Folsom

Vicinity of 9th & Brannan

FIGURE 7B

OPPORTUNITIES FOR EXPANSION OF THE PIT STOP PROGRAM



October 2015

